

Fig. 1 Map of Elderly 65 years old and over and Number of Hospitals/Clinics Fig. 2 Map of Elderly 65 years old and over and Number of Shisetsu (1)

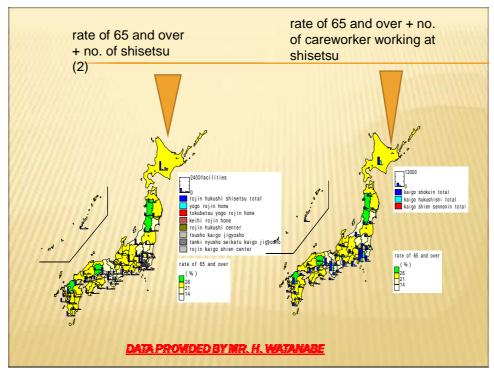


Fig. 3. Map of Elderly 65 years old and over and Number of Shisetsu (2)

Fig. 4. Map of Elderly 65 years old and Number of Careworkers in Shisetsu

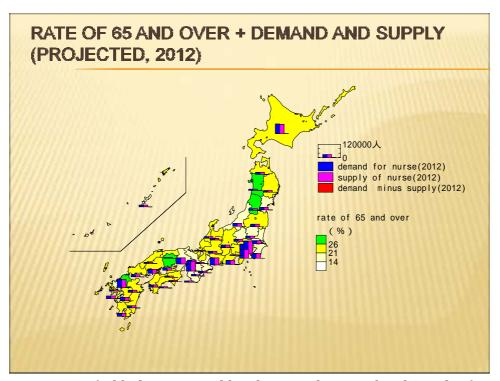


Fig. 5. Map of Elderly 65 years old and over and Demand and Supply of Nurses

	the total number of migrants with all kinds of jobs(a)	the number of nurse migrants with temporary visa(a)	the number of nurse migrants with permanent visa(b)	the total number of nurse migrants(a)(b)
1988	385,117		1,273	1,273
1989	355,346		1,231	1,231
1990	334,833		1,356	1,356
1991	489,260		1,151	1,151
1992	549,655	5,747	1,226	6,973
1993	550,872	6,744	1,278	8,022
1994	564,031	6,699	1,318	8,017
1995	488,173	7,584	604	8,188
1996	484,653	4,734	505	5,239
1997	559,227	4,242	438	4,680
1998	638,343	4,591	320	4,911
1999	640,331	5,413	370	5,783
2000	643,304	7,683	1,230	8,913
2001	662,648	13,536	1,575	15,111
2002	682,315	11,911	2,248	14,159
2003	867,969	8,968	2,245	11,213
2004	1,144,728	8,556	3,988	12,544
2005	1,204,862	7,094	3,827	10,921
2006			2,335	2,355
Total		103,502	28,518	132,040
umber of nurse		he number of nurse migrants what includes the number of nurses	who have been employed alre	ady and the number of

Fig. 6. Number of Filipino Nurses Among Filipino Migrants, Certain Years

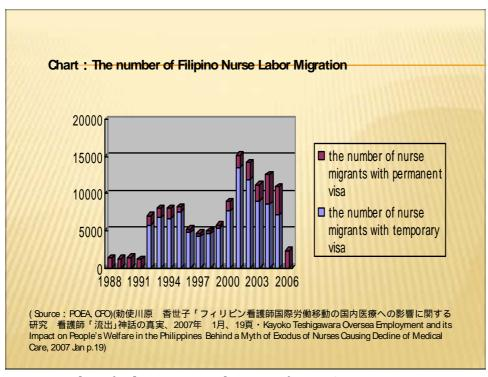


Fig. 7 Number of Filipino Nurses by Type of Visa, Certain Years

A COLUMN TO THE STATE OF THE ST	1992	2001	2005
9997.50	Saudi Arabia	U.K	Saudi Arabia
	3,063	5,383	4,627
	U.S.A	Saudi Arabia	U.S.A
2	2,827	5,045	3,885
	Kuwait	U.S.A	the U.A E
3	279	1,685	670
4	Libya	Ireland	U.K
	256	1,529	551
5	the U.A E	the U.A E	Ireland
	221	243	298

Fig. 8. Main Destination Countries of Filipino Nurses, Selected Years




Fig. 9. Training Center Types, Duration, and Fees

Training Fee Payment Scheme:	1. Study now, pay later plan
	2. Cash
	3. Installment
	4. Scholarship (Free or To be Repaid Fully, Through Return Work or Installment Plan)
Training Content	1) basic caregiving knowledge
	2) basic caregiving techniques
	3) OJT (Practical training) at nursing home day service center, home visit)
	4) Japanese language (at center or homework), and, Japanese Culture.

Fig. 10. Training Payment Schemes and Content

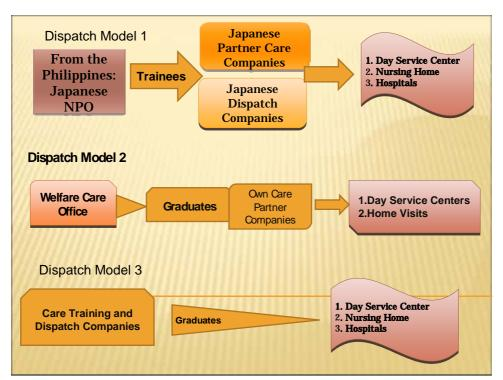


Fig. 11 Various Dispatch Models

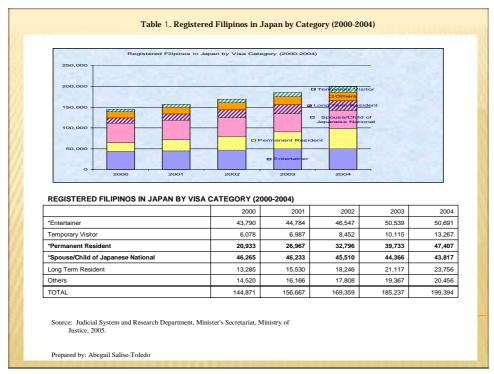


Table 1. Registered Filipinos in Japan by Category, 2000-2004

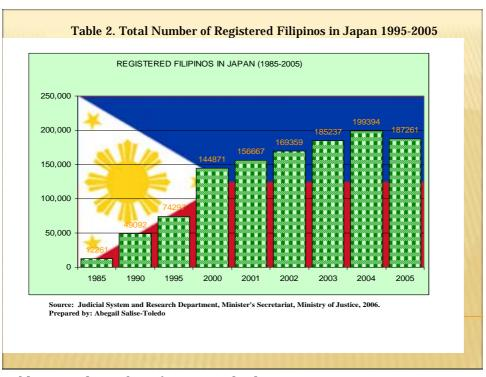


Table 2. Total Number of Registered Filipinos in Japan 1995-2005

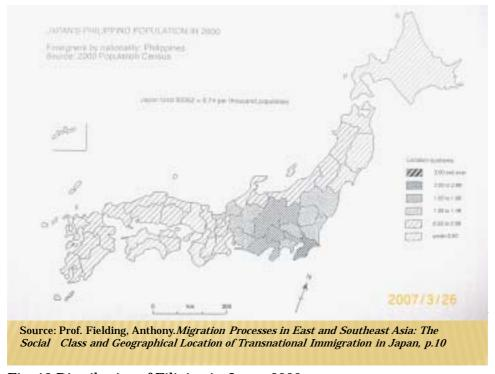


Fig. 12 Distribution of Filipino in Japan 2000